

RAPID FLOW HIGH PERFORMANCE POOL & SPA PUMP



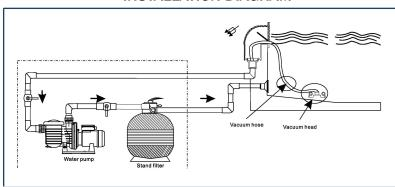
- o Ultra quiet operation rated at 61dB from a 1 meter distance
- 3 Year warranty on the pump
- Reliable wet-end component with built in over-heating and overload protection
- 。Convenient extra-large basket

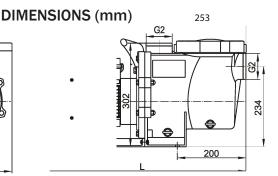


Call 02 8924 1526 info@phoenixoceania.com.au

HIGH PERFORMANGE POOL & SPA PUMP

INSTALLATION DIAGRAM

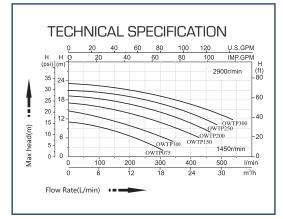




Model	Qmax (Umin)	Hmax (m)	Power(P,)		L		
			kW	HP	Sinale Phas	e Three Pha	ise
OWTP075(T)	285	12	0.55	0.75	572	572	
OWTP100(T)	315	15	0.75	1.0	572	572	
OWTP120(T)	335	17	0.9	1.2	572	572	
OWTP150(T)	400	19	1.1	1.5	572	572	
OWTP200(T)	480	21	1.5	2.0	572	572	
OWTP250(T)	530	21	1.85	2.5	572	572	
OWTP300(T)	550	22	2.2	3.0	585	572	

"OWTP300 can be connected only to a supply with system impedance on more than 0.1810hm. In case necessary, please consult your supply authority for system impedance information."

> The Mineral Perfect RAPID FLOW comes complete with a 3 year warranty on the pump and 1 year warranty on the O-Ring and mechanical seal. Refer to Installation and Operating Manual for full warranty details.



Mineral Perfect RAPID FLOW pumps are so quiet that you may not even notice it is running. It is rated at 61dB at 1 meter distance.

The Wet-end component is constructed from corrosion and UV resistant engineered plastic for long operation life with built in over-heating and overloading protection.

A Unique AC bearing technology allows for effective power delivery, resulting in an optimum flow rate for quick water turnover. The Extra-large basket allows for long intervals between cleaning.

02 8924 1526 info@phoenixoceania.com.au Unit 8 & 9, 89 Darley Street, Mona Vale, NSW 2103 www.phoenixoceania.com.au Our family-owned and run business regards relationships at the forefront of everything we do. With over 40 years of industry experience in our team, our mission is simple. To provide the absolute highest standard of pool products and services Australia has to offer.



